

Liquid to Liquid Thermal Shock Chamber

TSB-22·TSB-52



Key technology for ensuring reliability Supports the current trend toward higher stress.

High accuracy is increasingly demanded in the pursuit of reliability in the field of car electronics.

"Liquid-to-liquid" type thermal shock testing is now attracting attention for its ability to impose higher thermal stress on specimens than "air-to-air" type testing, and to deliver test results quickly.

ESPEC has successfully developed liquid-to-liquid thermal shock chambers that satisfy the demand for lower running costs from brine and power consumption.

These thermal shock chambers also conform to EU vehicle standards that are compliant with IEC standards.

TSB-22
2,11



TSB-10



TSB-15 15L



TSB-30 30L




Utility

Conform to EU vehicle standards that are compliant with IEC standards.

A change of temperature test

Conform to IEC 60068-2-14 Nc Rapid change of temperature, two-fluid-bath method	Conform to IEC 60068-2-14 Na Rapid change of temperature	Conform to IEC 60068-2-14 Nb Change of temperature with specified rate of change	
Liquid to Liquid Thermal Shock Chamber	Air to Air Thermal Shock Chamber	Rapid-Rate Thermal Cycle Chamber	
Liquid bath system	Temperature in air	(Air to air system)	
Temperature rate of change ≥ 30°C/min		Temperature rate of change < 30°C/min	
High The severity of the test		Low	

Test area transfer



TestStandard Conformance

Settingsystem	Standard name
IEC 60068-2-14 Nc	Rapid change of temperature, two-fluid-bath method
MIL-STD-883J Method 1011.9	Military standard, Test methods for microcircuits - Thermal shock
MIL-STD-202 Method 107	Military standard, Test methods for electronic and electrical component parts - Thermal shock
JESD22-A106B	Thermal shock
IEC 60749-11	Semiconductor devices - Mechanical and climatic test methods - Part 11: Rapid change of temperature - Two-fluid-bath method
EIAJ ED-4701/307	Environmental and endurance test methods for semiconductor devices - Thermal shock

Test standard conformance

The ability of specimens to withstand rapid changes in temperature can be checked by dipping them alternately in high-temperature and low-temperature tanks to apply severe thermal shocks. Specimens can be evaluated faster than with air-to-air thermal shock testing because rapid temperature changes can be applied to specimens by exposing them to liquids that have already reach the testing temperature.

Test area transfer time less than 10 seconds

Conforms to MIL-STD-883J. Transfers between the hot bath and cold bath utilize an air cylinder system that suppresses the vibration of specimens.

Long-life LED lights for enhanced visibility

LED lights give you a clear view of transfer area to check specimen.

International Standards

Safety of machinery (ISO 12100), Low voltages (IEC 60204), and EMC (IEC 61000-6-2 and IEC 61000-6-4). It is also RoHS- and Pressure Equipment Directive-compliant.

Utility

A various mechanisms to reduce brine consumptions

To reduce brine consumption, the airtightness of the test area has been enhanced to prevent vapor leakage and brine evaporation. Numerous mechanisms have also been adopted, including a water separation filter for removing brine from water for the purpose of brine recycling. As a result, these new chamber models have reduced brine consumption by approximately 65% compared to the preceding model (TSB-5).

Both single-fluid and dual-fluid brine applicable

TSB chambers guarantee a single-fluid (Galden®) as standard, and either a single-fluid brine or dual-fluid brine can be selected simply by switching the valve

Energy savings achieved

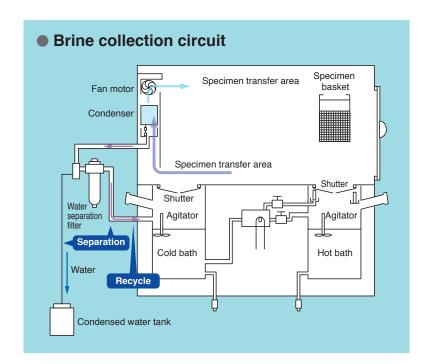
Dramatic energy savings have been achieved through the adoption of a new refrigeration circuit, with power consumption slashed by as much as 53% (compared to former ESPEC models).

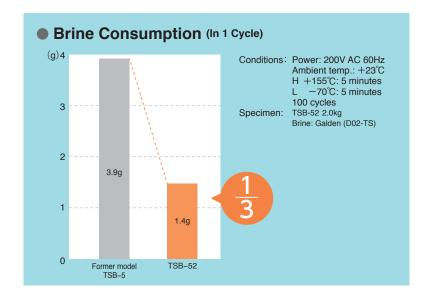
Improved noise level

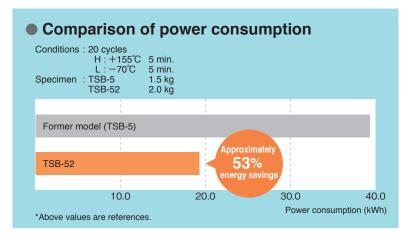
The operation noise level of the chamber has been reduced to as low as 65 dB (A-characteristic) by providing sound-proofing panels for the noise-emitting machine compartment, including the refrigerator.

Size variations available

Spesimen baskets are available in 2.1-L, 4.5-L, 10-L, 15-L, and 30-L capacities (approximate sizes).








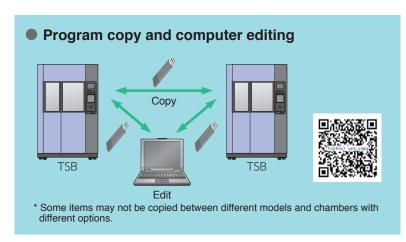
Controller N-Instrumentation

An easy-to-use, easy-to-read touch panel.





USB port



Tabbed interface

High resolution 7-inch LCD. Tabs at the bottom make for quick and easy flipping between screens. Touching an icon displays the menu label which, touched, makes flipping between screens easier.

Liquid level

The liquid level in each bath is displayed in seven levels.

Multilingual display

Use the language icon at the top of the display to change the display language from Japanese to English, Simplified Chinese, Traditional Chinese or Korean on any screen.

Quick access button

For added convenience, the star (★) icon can have quick access functionality assigned, such as for jumping to a certain screen or directly launching a saved test pattern.

Test data records

Temperature settings and measurements can be stored in the internal memory and exported with the use of USB flash drives. This enables them to be displayed as graphs on web browsers and stored for back-up purposes.

Test data can also be recorded in real time to a USB flash drive.

* USB flash drives not included.

Store up to40 test program patterns

Copy and paste for editing and sharing test patterns

Program patterns can be copied between chambers without a computer, using USB flash drives.

Network

 Remote monitor and control (Ethernet connection)

The chamber comes with an ESPEC original web application. Connecting to the chamber Ethernet port (LAN's port) makes it possible to control chamber monitoring, pattern setting, operation start/stop, and other operations from a computer web browser. Installation of special software is not required. All you need is a standard computer web browser to connect with the chamber.

Login privileges

Screen Privileges	Chamber monitor	Pattern setting	Run/ Stop	Configuration
Administrator	✓	✓	✓	✓
Operator	✓	✓	✓	
User	✓			

Edit test patterns through a web browser

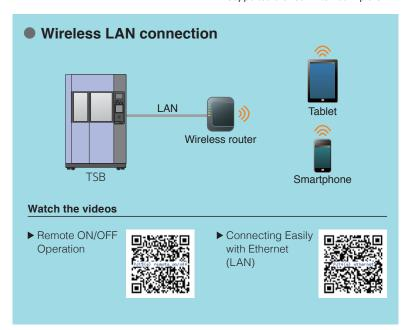
Saved test programs can be edited on a web browser. Test programs can also be downloaded to your PC.

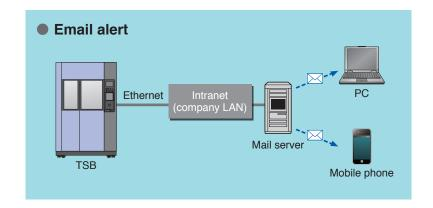
E-mail alert

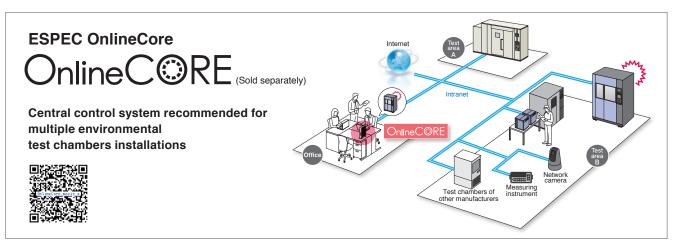
Alerts such as for a test ending, for maintenance, and errors are e-mailed to multiple recipients.



* Supported browser: Internet Explorer 11







^{*}Please contact ESPEC for more information, about which products can be connected.

SPECIFICATIONS TSB-22/TSB-52

Model			TSB-22 TSB-52		
System			2-chamber system per	form transfer of basket	
Brine			Single-fluid or dual-fluid fluorine deactivated brine		
Utility requirement		200V AC 3 φ 50/60Hz	25A 43A		
	Power	220V AC 3 φ 60Hz	25A	43A	
	supply	380V AC 3 φ 50Hz	16A	23A	
		400V AC 3 φ 50Hz	16A	23A	
	Ambient te	mperature	0 to +40°C		
	Air-source pneumatic pressure		0.4 to 0.7MPa (4 to 7kgf/ cm²)		
	Air-source piping connection size		φ 8mm		
	Required a	ir-flow quantity	15L/ min. (ANR) 〈3.6L/ cycle (ANR)〉		
		Temp. range	+70 to +200°C (+158 to +392°F)		
¥	Hot bath	Temp. fluctuation *2	±2°C		
, Se		Temp. heat-up rate *3	Ambient temp. \rightarrow +150 $^{\circ}$ C: within 90 min.		
Performance		Temp. pull-down rate *3	$+150 \rightarrow +60^{\circ}$ C Within 60 min.	$+150 \rightarrow +60^{\circ}$ C Within 100 min.	
forn		Temp. range	-65 → 0°C (-6	85 to +32°F)	
Per	Cold bath	Temp. fluctuation *2		2°C	
		Temp. heat-up rate *4	$-65 \rightarrow 0$ °C Within 60 min.	- 65 → 0°C Within 65 min.	
		Temp. pull-down rate *4	Ambient temp. → - 65°C Within 120 min.	Ambient temp. \rightarrow -65°C Within 90 min.	
nce	Hot bath	Fluid temp.	+150 ⁺¹⁰ °C (Galden D02-TS)		
performance	Cold bath	Fluid temp.	-65 ₋₁₀ °C (Galden D02-TS)		
peri	Exposure t	time	High and low temperatures 5 min. each		
Test	Number of cycles		15 cycles		
	Specimen		Plastic molded ICs 1.0kg	Plastic molded ICs 2.0kg	
Sp	pecimen tran	sfer time	Within 10 sec. (Hot bath⇔Cold bath)		
No	oise level *5		65 dB or less		
	Internal tar	nk	Stainless steel plate (18-8 Cr-Ni)		
	Insulation		Glass wool, Polyurethane foam		
	Heater		Sheathed heater		
	Cooler		Cooler coil		
lion	Agitator		2 units (one for each bath)		
nstruction	Refrigerator unit		Refrigeration system: Mechanical cascade (Air-cooled condenser)		
	Compressor		Rotary compressor		
රි			R508A, R404A Horizontal and vertical air drive system		
	Drive unit for specimen transfer Fluid recovery circuit		Method: Condensed recovery through refrigerator cooling		
	Condensing circuit		Refrigerator: Cold bath cooling refrigerator Method: Condensation by refrigerator Refrigerator: Cold bath cooling refrigerator		
ಹ	Specimen	basket dimensions	W120×H150×D120mm (Approx. 2.1 L)	W150×H150×D200mm (Approx. 4.5 L)	
Test area	Specimen basket load capacity (evenly distributed load)		1.0 kg	2.0 kg	
Te	Inside bath	dimensions	W260×H350×D440mm (Approx. 40 L)	W290×H350×D520mm (Approx. 52 L)	
O	utside dimen	sions *6	W1140×H1785×D1240mm	W1200×H1785×D1320mm	
		rall) weight *7	Approx. 650 kg	Approx. 790 kg	
		se values are based on IEC 600	,,	ting: +155°C) Pull-down rate: (setting: +40°C)	

^{*1} The performance values are based on IEC 60068-3-5:2001. Performance figures are given for a at ambient temperature +23°C, relative humidity 65%rh, with rated voltage, and no specimens inside the test area. The above temperature heat-up rate of the hot bath and the temperature pull-down rate of cold bath are performance at time of the preparation operation.

^{*2} Temperature fluctuation is based on JIS C60068-3-5:2006, and JTM K07:2007. (Difference between the highest temperature and the lowest temperature of the sensor unit for controlling the specimen basket due to an interval of time.)

^{*3} Heat-up rate: (setting: +155°C) Pull-down rate: (setting: +40°C)

^{*4} Heat-up rate: (setting: +30°C) Pull-down rate: (setting: -70°C)

^{*5} Noise level was measured in an anechoic room at a height of 1.2 m from the floor and a distance of 1 m from the chamber front panel (ISO 1996-1:2003 A-weighted sound pressure level).

^{*6} Excluding protrusions

^{*7} Excluding fluid weight

SPECIFICATIONS

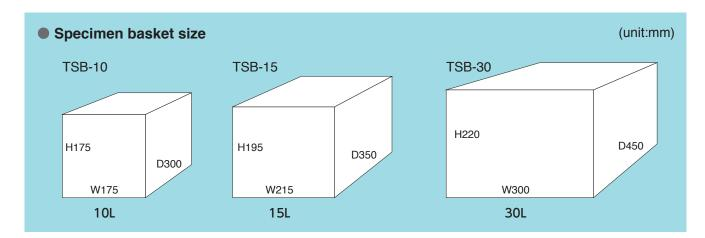
Large-Capacity Types

	F07 10			
Model	TSB-10	TSB-15	TSB-30	
System	2-cha	2-chamber system perform transfer of basket		
Hot bath temp. range				
Cold bath temp. range	−65 to 0°C			
Specimen transfer time (Hot bath⇔Cold bath)	within 15 sec.	within 20 sec.	within 25 sec.	
Specimen basket dimensions (mm)	W175×H175×D300	W215×H195×D350	W300×H220×D450	
Specimen basket load capacity (evenly distributed load)	5kg	10kg	10kg	
Outside dimensions (mm)	W1410×H2100×D1520	W1610×H2310×D1520	W2871×H2185×D1846	
Chamber (overall) weight	Approx. 1100kg	Approx. 1150kg	Approx. 2500kg	
Cooling water consumption (Water temp 25°C)	_		5820L/hr	
(Water temp 25°C) Cooling water consumption (Water temp 30°C)	_		11700L/hr	
Piping connection port size	_		50A	

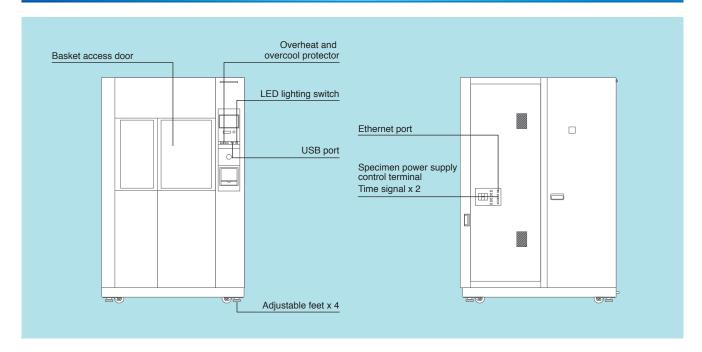








FITTINGS TSB-22/TSB-52



SAFETY DEVICES

- Leakage breaker
- · Circuit breaker for wiring
- Motor reverse prevention relay
- · Compressor thermal relay
- Compressor temperature switch
- Electric parts compartment door switch
- Specimen transfer area door switch
- Recycling circuit fan temperature switch
- Refrigerator high-pressure switch
- Hot bath agitator temperature switch
- Cold bath agitator temperature switch
- Air-pressure switch
- · Hot bath boil-dry protector
- · Cold bath boil-dry protector
- Overheat protector for hot bath
- Overcool protector for cold bath
- Overheat/ overcool protector for the hot bath (built into the controller)
- Overheat/ overcool protector for the cold bath (built into the controller)
- Drive unit transfer time (built into the controller)
- Test area overheat/overcool protector (built into the controller)
- Specimen power supply control terminal
- Fuse
- Low-liquid-level alarm
- Locking mechanism for specimen transfer area door

ACCESSORIES

Specimen basket



Specimen basketCartridge fuse (5					
• Fluid drain hose	-				
	Inner dia.:	8 mm			
• Funnel for fluid supply					
• Fluid injection pipe (with rubber cork)					
Connector (Terminal for temperature recorder)					
Shutter open attachment					
Water absorption mat					
• Thermocouple					
• Operation manua	I (CD)				

*Power cable is optional, not equipped as standard fitting.

OPTIONS TSB-22/TSB-52

Power cable

For supplies electricity to the chamber.

- 5, 10m
- * The chamber does not come with a power cable.

Built-in air compressor

Equipped when there is no air supply source.

Casters

Equivalent to the standard accessory.

- Free wheels: 4 pcs/set
- * The chamber height is 1797 mm for all models when the casters are equipped to the bottom of chambers.

Specimen basket

Equivalent to standard accessory.

Computer interface

Connected to a PC directly to control the chamber.

- · RS-485
- GPIB
- RS-232C

Paperless recorder

Records temperature of each section such as the temperature inside the chamber.

Display: 5.7inch color touch panel

Inputs: 6channels

Temperature range: $-100 \text{ to } + 220^{\circ}\text{C}$

External memory:

CF memory card port (256 MB CF card) USB port

Chart recorder

 $-100 \text{ to } + 220^{\circ}\text{C}/100 \text{ mm}$

RK-61: 1-dot RK-63: 3-dots RK-64: 6-dots

Temperature recorder wiring

If the user elects to prepare a custom temperature recorder or plans to add one at a later date, the necessary power cable, temperature sensor, and grounding wire are available as options.

Recorder output terminal

Terminal for specimen temperature output.

• Five terminals (six in total, incl. one for standard supply)

External alarm terminal

If the safety device of the chamber activates, the external alarm terminal will relay the alarm to distant place.



Thermocouple

Used to measure specimen temperature, etc.

- T JIS C 1602 with ball attached
- 2m
- 4m
- 6m
- 8m
- 10m

Emergency stop switch

Stops the chamber immediately.

· With cover · With guard







Anchoring fixtures

Used to bolt the chamber to the floor.

* Chamber dew tray and anchoring fixtures cannot be equipped together.

Chamber dew tray

A chamber dew tray is installed below the chamber in the unlikely case there would be water leakage.

* Chamber dew tray and anchoring fixtures cannot be equipped together.

Operation manual

- CD
- · Booklet

Reports & certificates

- Testing and inspection report
- Test Data
- Calibration report
- Calibration certificate
- Traceability certificate
- · Traceability chart



Safety precautions

- Do not use specimens that are explosive or inflammable, or that contain such substances. Doing so may lead to fire or explosion.
- Do not use as specimens substances or creatures that may emit inflammable or corrosive gases, or substances that may exceed permissible heating values.
- Correctly clean the brine in use. Use of the incorrect liquid will significantly reduce
 the service life of the chamber and may produce noxious decomposition products.
 Before using a brine, consult with the brine manufacturer.
- Be sure to read the user's manual before operations.

ESPEC CORP. https://www.espec.co.jp/english

3-5-6, Tenjinbashi, Kita-ku, Osaka 530-8550, Japan Tel: 81-6-6358-4741 Fax: 81-6-6358-5500

ESPEC NORTH AMERICA, INC.

Tel:1-616-896-6100 Fax:1-616-896-6150

ESPEC EUROPE GmbH

Tel: 49-89-1893-9630 Fax: 49-89-1893-96379

ESPEC KLIM KABINLERI SATIS VE MUHENDISLIK LTD., STI.

Tel: 90-212-438-1841 Fax: 90-212-438-1871

ESPEC ENVIRONMENTAL EQUIPMENT (SHANGHAI) CO., LTD.

Head Office

Tel:86-21-51036677 Fax:86-21-63372237

BEIJING Branch

Tel: 86-10-64627025 Fax: 86-10-64627036

GUANGZHOU Branch

Tel: 86-20-83317826 Fax: 86-20-83317825

SHENZHEN Branch

Tel:86-755-83674422 Fax:86-755-83674228

SUZHOU Branch

Tel:86-512-68028890 Fax:86-512-68028860

TIANJIN Branch

Tel: 86-22-26210366 Fax: 86-22-26282186

XI'AN Branch

Tel: 86-29-88312908 Fax: 86-29-88455957

CHENGDU Branch Tel: 86-28-88457756 Fax: 86-28-88474456

ESPEC TEST TECHNOLOGY (SHANGHAI) CO., LTD.

Tel: 86-21-68798008 Fax: 86-21-68798088

ESPEC ENGINEERING (THAILAND) CO., LTD.

Tel: 66-3-810-9353 Fax:66-3-810-9356

ESPEC ENGINEERING VIETNAM CO., LTD.

Tel:84-24-22208811 Fax:84-24-22208822











ISO 9001/JIS Q 9001

Quality Management System Assessed and Registered

ESPEC CORP. has been assessed by and registered in the Quality Management System based on the International Standard ISO 9001:2015 (JIS Q 9001:2015) through the Japanese Standards Association (JSA).

* Registration : ESPEC CORP. (Overseas subsidiaries not included)

ISO 14001 (JIS Q 14001)

Environmental Management System Assessed and Registered

ESPEC CORP. (Overseas subsidiaries not included)

- •Specifications are subject to change without notice due to design improvements.
- •Corporate names and trade names mentioned in this catalog are trademarks or registered trademarks.